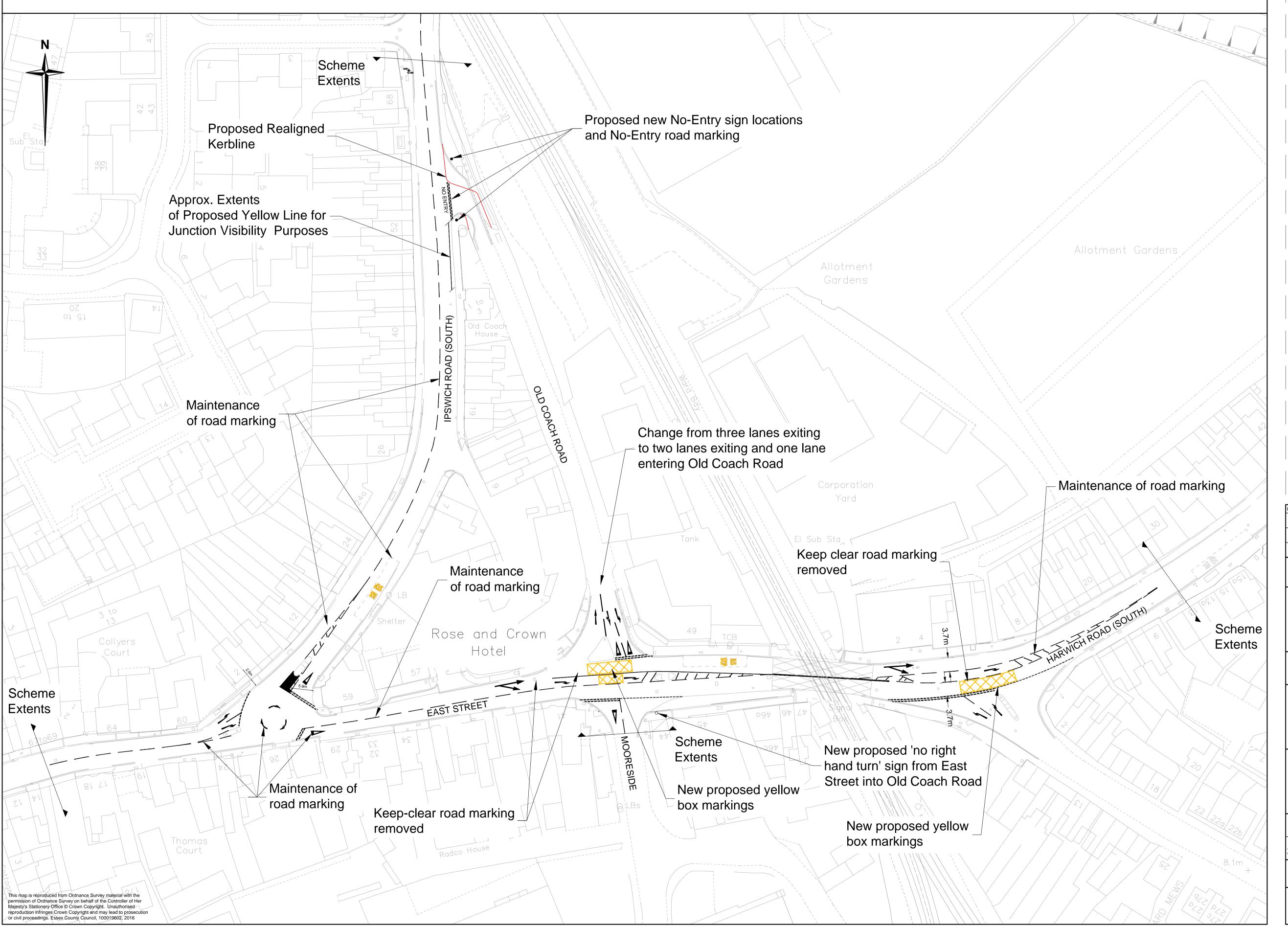
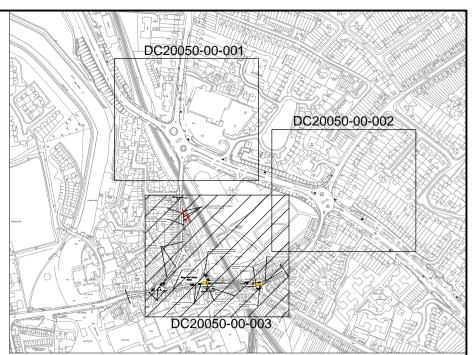

## A133 Ipswich Road Scheme - Phase 1 Old Coach Road, Ipswich Road (South), East Street & Harwich Road





<u>NOTES</u>

 Do not scale. This drawing is to be read in conjunction with all other contract drawings and documents.



**CONSULTATION** 

## DINCMAY





Mark Rowe, Service Director, Highways
Seax House, Victoria Road South, Chelmsford, CM1 1QH.
Tel: 0345 6037631

el: 0345 6037631 © Essex County Council

A133 IPSWICH ROAD SCHEME PHASE 1

DRAWING TITLE

## OLD COACH ROAD, IPSWICH ROAD (SOUTH), EAST STREET, & HARWICH ROAD

/	DEGIGINED	DIAWIN	OFILORE	,	KEVIEWED	ATTROVED
/	TP	TP	TC		TC	GW
	DATE	DATE	DATE		DATE	DATE
4	23/09/16	23/09/16	23/09	9/16	23/09/16	23/09/16
,	DRAWING UNITS U.N.O.			SCALE AT A1 (841X594mm)		
	DIMENSIONS IN MILLIMETRES			1:500		

DC20050-00-003

)-003 1