TQ670 890



The South Essex Parking Partnership Civic Centre Duke Street Chelmsford CM1 1JE



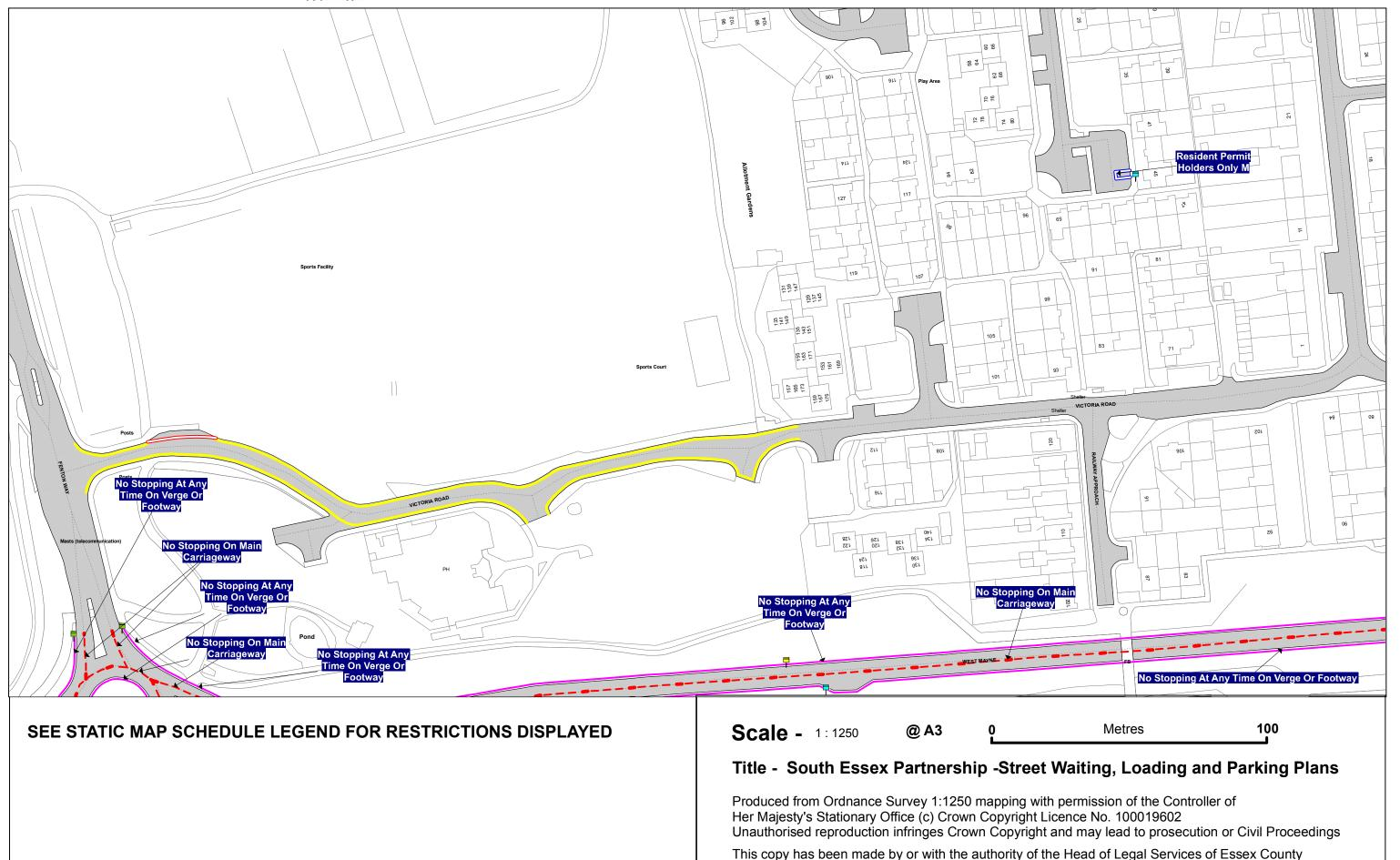
Essex County Council County Hall Chelmsford Essex

Sheet Revision Number: R

Sheet Active From: 12/11/2019

Council, pursuant of section 47 of the Copyright, Designs and Patents Act 1988 ('the Act'). Unless the Act provides a relevent exception to copyright, the copy must not be copied without the prior

permission of the copyright owner.



TQ670 890



The South Essex Parking Partnership Civic Centre Duke Street Chelmsford CM1 1JE



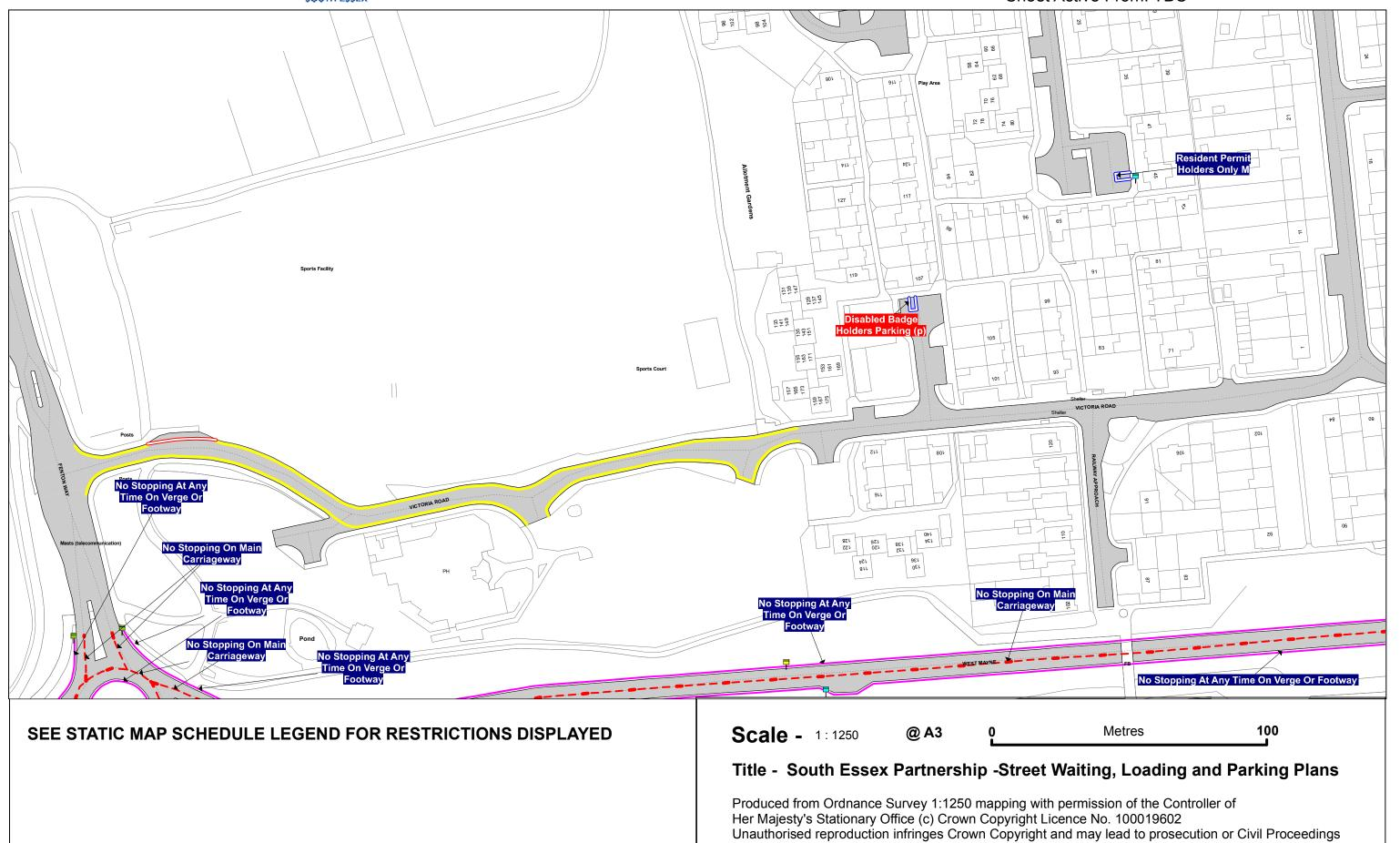
Essex County Council County Hall Chelmsford Essex

Sheet Revision Number:

Sheet Active From: TBC

This copy has been made by or with the authority of the Head of Legal Services of Essex County Council, pursuant of section 47 of the Copyright, Designs and Patents Act 1988 ('the Act'). Unless the Act provides a relevent exception to copyright, the copy must not be copied without the prior

permission of the copyright owner.



TQ710 885



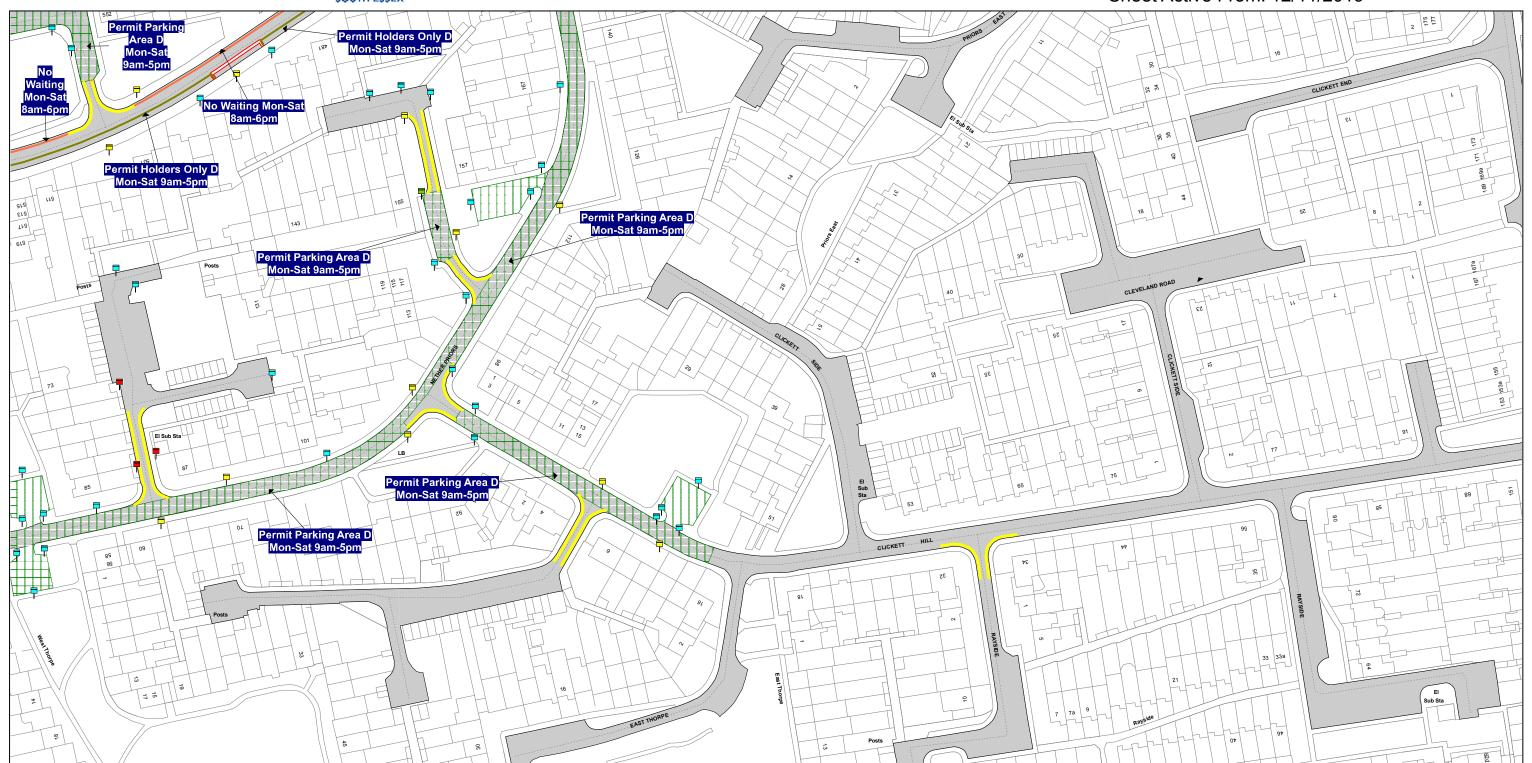
The South Essex Parking Partnership **Civic Centre Duke Street** Chelmsford CM1 1JE



**Essex County Council County Hall** Chelmsford **Essex** 

**Sheet Revision Number:** 

Sheet Active From: 12/11/2019



SEE STATIC MAP SCHEDULE LEGEND FOR RESTRICTIONS DISPLAYED

**Scale -** 1:1250

@ A3

Metres

100

## Title - South Essex Partnership -Street Waiting, Loading and Parking Plans

Produced from Ordnance Survey 1:1250 mapping with permission of the Controller of Her Majesty's Stationary Office (c) Crown Copyright Licence No. 100019602
Unauthorised reproduction infringes Crown Copyright and may lead to prosecution or Civil Proceedings

TQ710 885



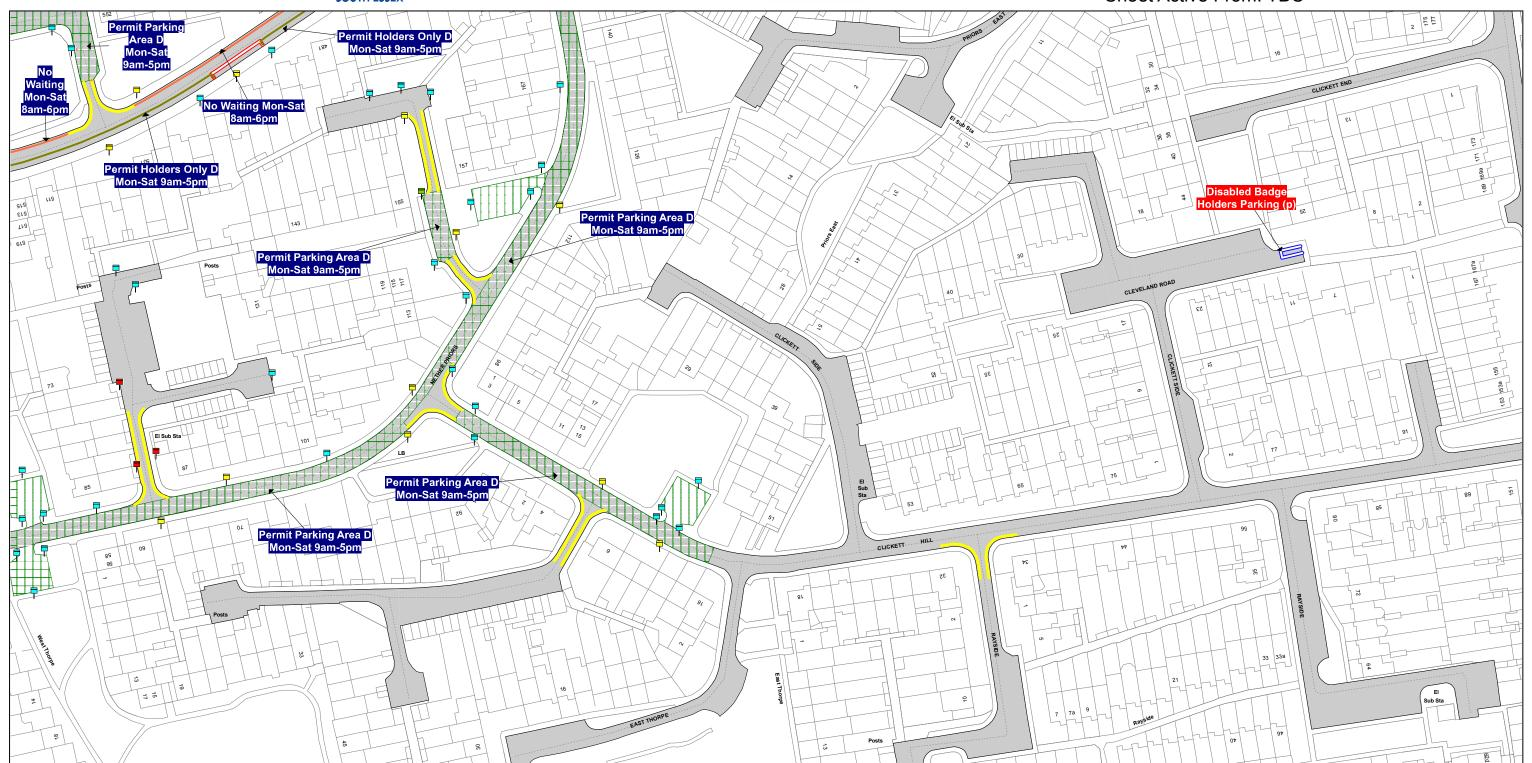
The South Essex Parking Partnership Civic Centre Duke Street Chelmsford CM1 1JE



Essex County Council County Hall Chelmsford Essex

Sheet Revision Number: R

Sheet Active From: TBC



SEE STATIC MAP SCHEDULE LEGEND FOR RESTRICTIONS DISPLAYED

Scale - 1:1250 @ A3

Metres

100

## Title - South Essex Partnership -Street Waiting, Loading and Parking Plans

Produced from Ordnance Survey 1:1250 mapping with permission of the Controller of Her Majesty's Stationary Office (c) Crown Copyright Licence No. 100019602 Unauthorised reproduction infringes Crown Copyright and may lead to prosecution or Civil Proceedings

TQ715 892



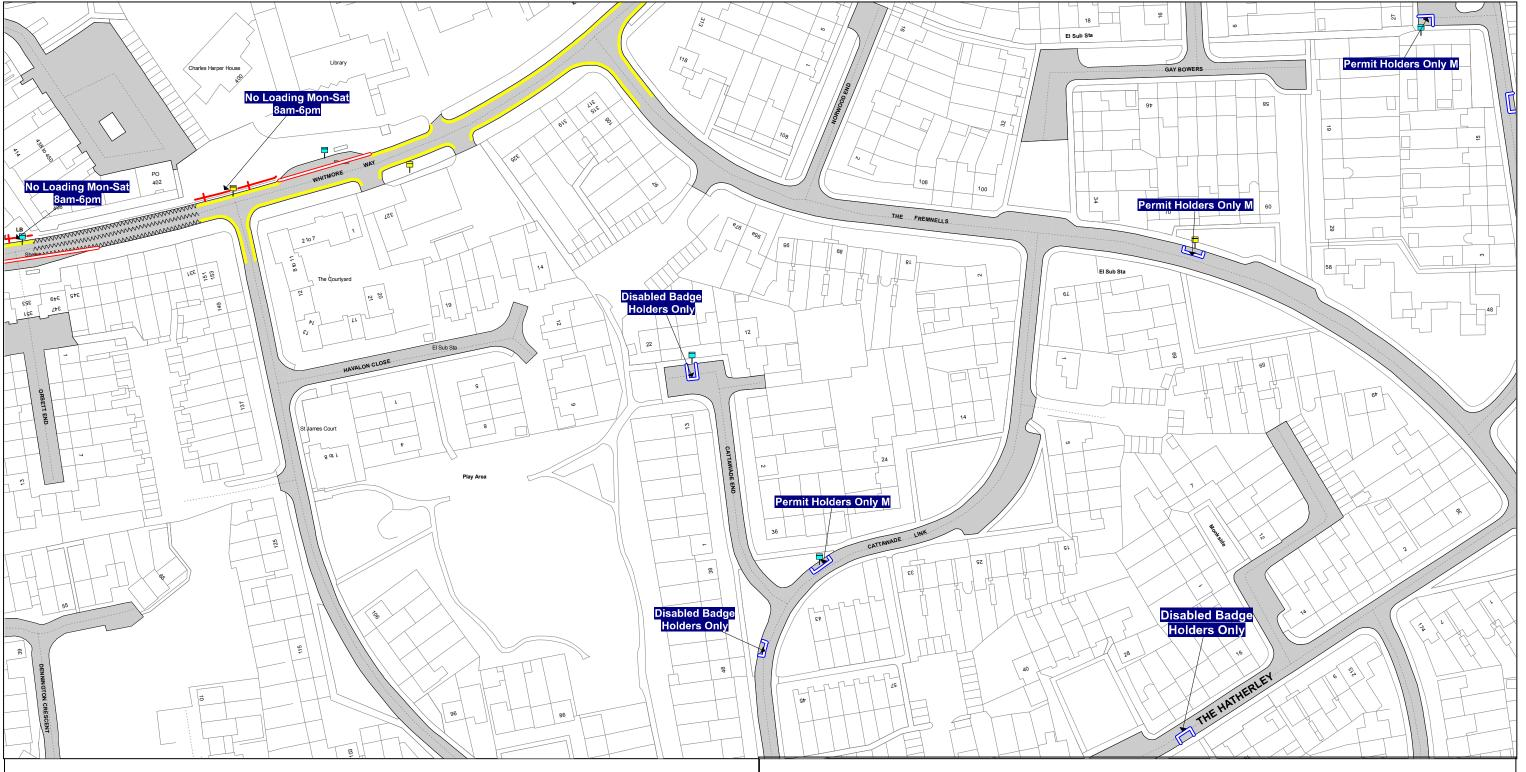
The South Essex Parking Partnership Civic Centre Duke Street Chelmsford CM1 1JE



Essex County Council County Hall Chelmsford Essex

Sheet Revision Number: Rev

Sheet Active From: 04/04/2022



SEE STATIC MAP SCHEDULE LEGEND FOR RESTRICTIONS DISPLAYED

Scale - 1:1250 @ A3 0 Metres 100

## Title - South Essex Partnership -Street Waiting, Loading and Parking Plans

Produced from Ordnance Survey 1:1250 mapping with permission of the Controller of Her Majesty's Stationary Office (c) Crown Copyright Licence No. 100019602 Unauthorised reproduction infringes Crown Copyright and may lead to prosecution or Civil Proceedings

TQ715 892



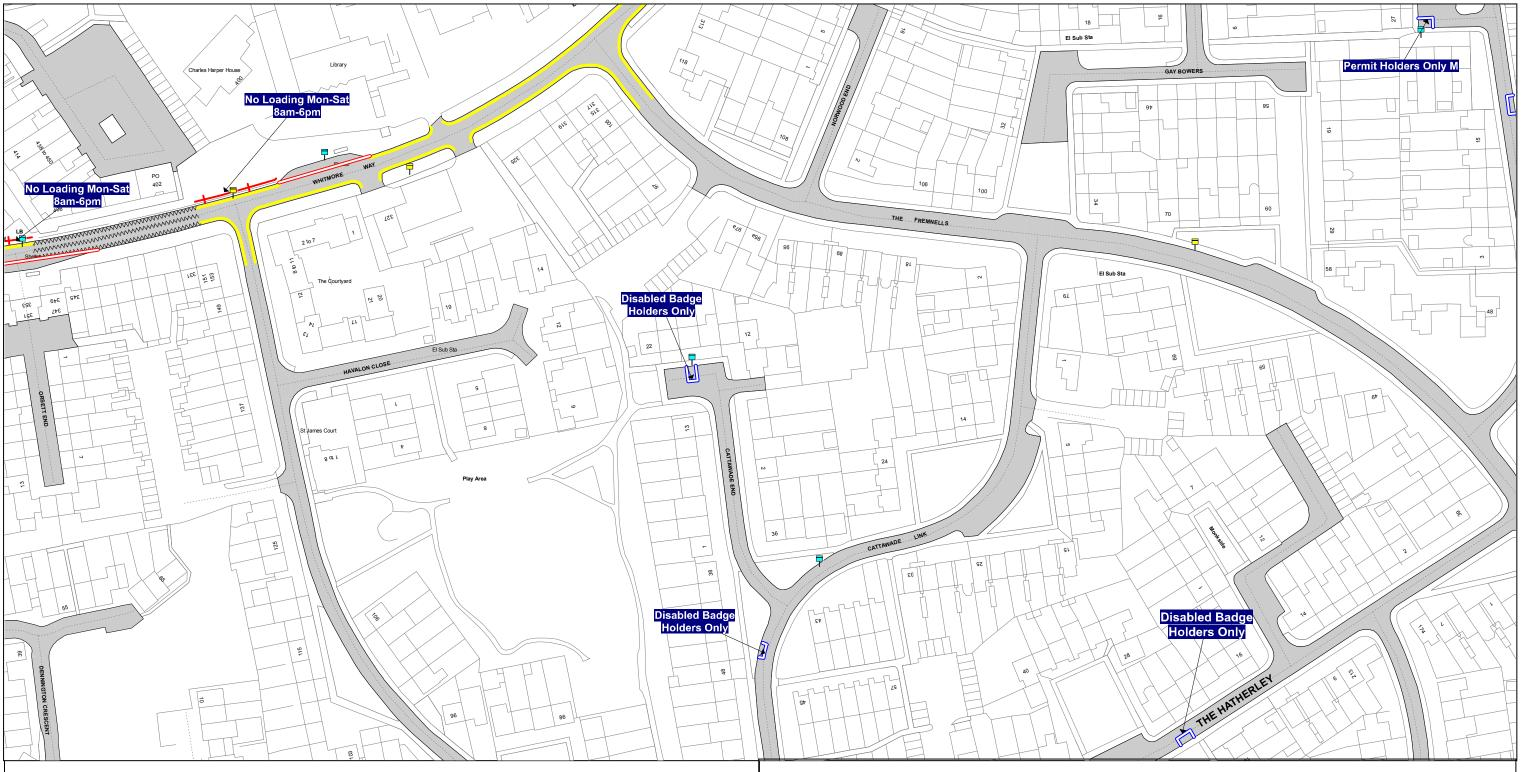
The South Essex Parking Partnership Civic Centre Duke Street Chelmsford CM1 1JE



Essex County Council County Hall Chelmsford Essex

Sheet Revision Number:

Sheet Active From: TBC



SEE STATIC MAP SCHEDULE LEGEND FOR RESTRICTIONS DISPLAYED

Scale - 1:1250 @ A3 0 Metres 100

## Title - South Essex Partnership -Street Waiting, Loading and Parking Plans

Produced from Ordnance Survey 1:1250 mapping with permission of the Controller of Her Majesty's Stationary Office (c) Crown Copyright Licence No. 100019602 Unauthorised reproduction infringes Crown Copyright and may lead to prosecution or Civil Proceedings

TQ730 887



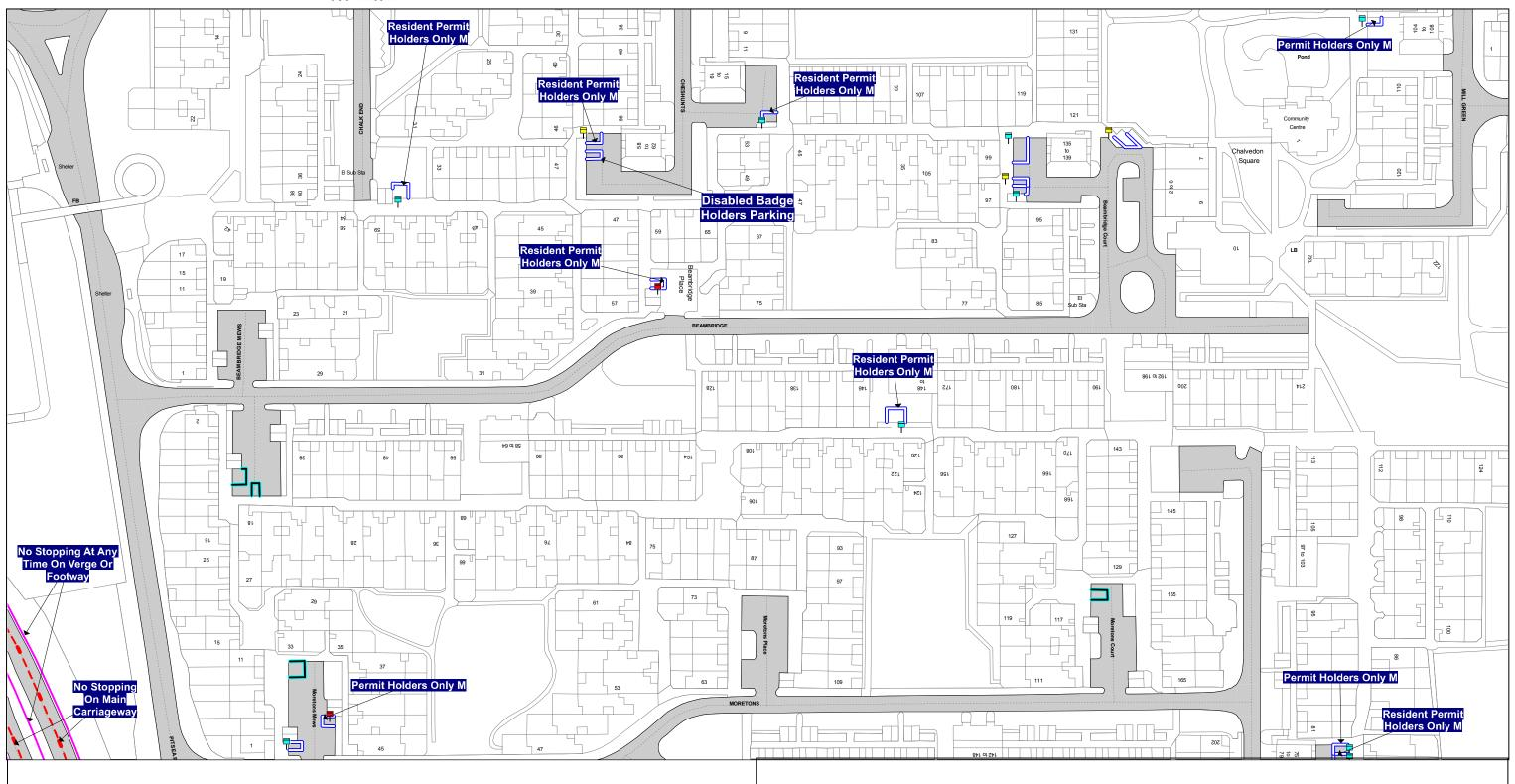
The South Essex Parking Partnership Civic Centre Duke Street Chelmsford CM1 1JE



Essex County Council County Hall Chelmsford Essex

Sheet Revision Number: Rev

Sheet Active From: 31/07/2022



SEE STATIC MAP SCHEDULE LEGEND FOR RESTRICTIONS DISPLAYED

Scale - 1:1250 @ A3 0 Metres 100

# Title - South Essex Partnership -Street Waiting, Loading and Parking Plans

Produced from Ordnance Survey 1:1250 mapping with permission of the Controller of Her Majesty's Stationary Office (c) Crown Copyright Licence No. 100019602 Unauthorised reproduction infringes Crown Copyright and may lead to prosecution or Civil Proceedings

TQ730 887



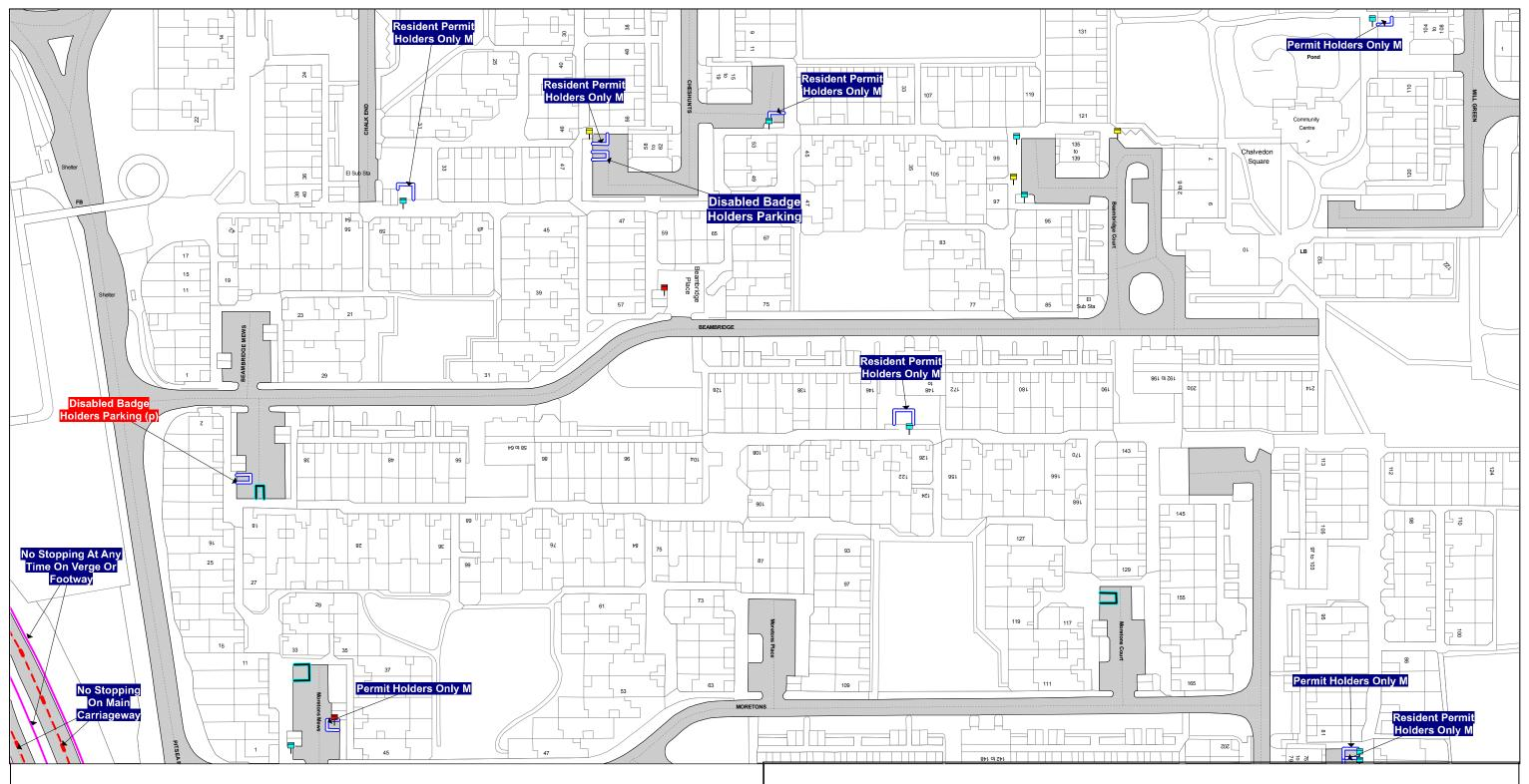
The South Essex Parking Partnership Civic Centre Duke Street Chelmsford CM1 1JE



Essex County Council County Hall Chelmsford Essex

Sheet Revision Number: Re

Sheet Active From: TBC



SEE STATIC MAP SCHEDULE LEGEND FOR RESTRICTIONS DISPLAYED



**Scale -** 1:1250

@ A3

Metres

100

# Title - South Essex Partnership -Street Waiting, Loading and Parking Plans

Produced from Ordnance Survey 1:1250 mapping with permission of the Controller of Her Majesty's Stationary Office (c) Crown Copyright Licence No. 100019602 Unauthorised reproduction infringes Crown Copyright and may lead to prosecution or Civil Proceedings

TQ730 890



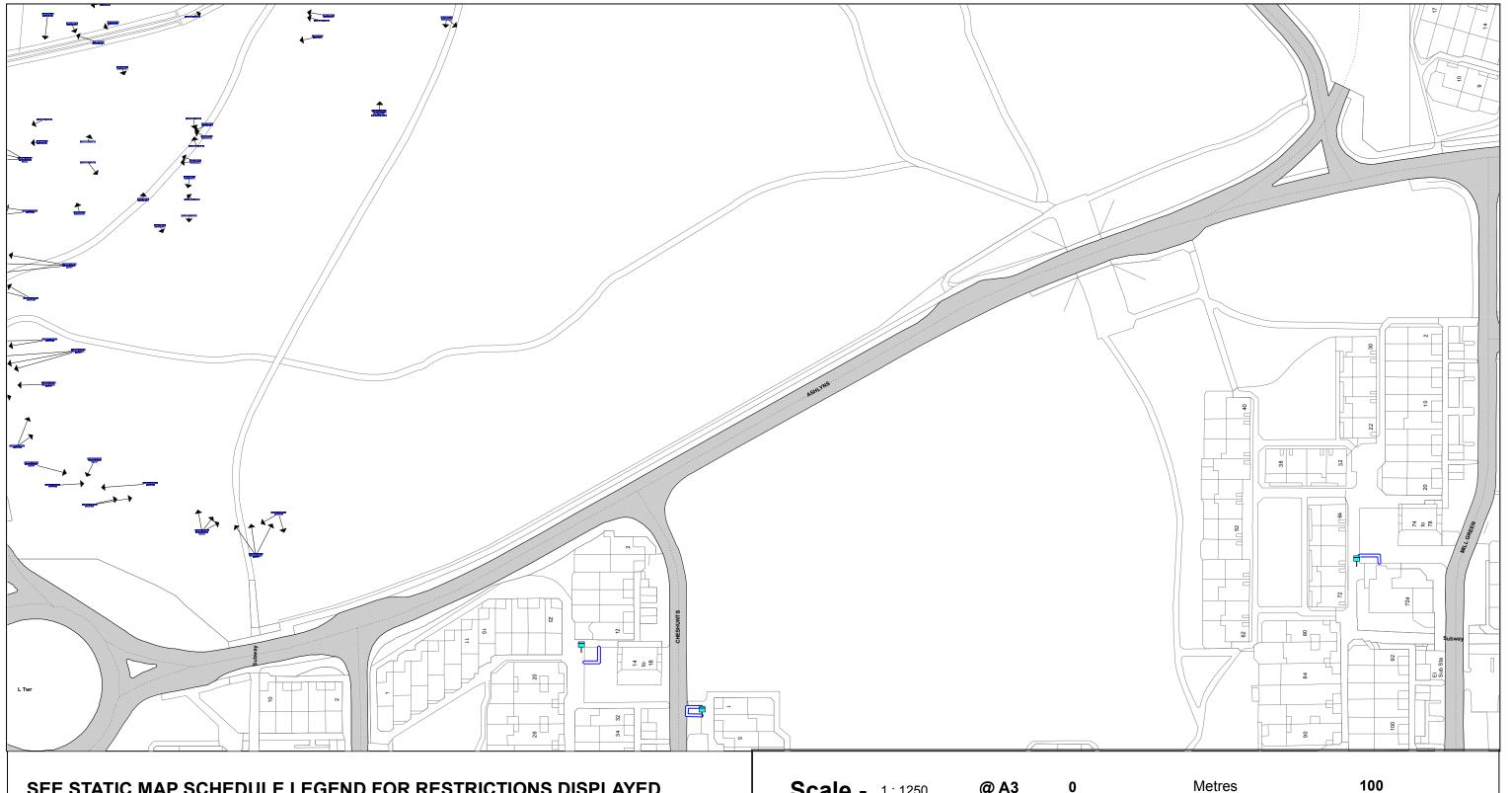
The South Essex Parking Partnership **Civic Centre Duke Street** Chelmsford CM1 1JE



**Essex County Council County Hall** Chelmsford **Essex** 

**Sheet Revision Number:** 

Sheet Active From: 12/11/2019



#### SEE STATIC MAP SCHEDULE LEGEND FOR RESTRICTIONS DISPLAYED

**Scale -** 1:1250

@ A3

100

## Title - South Essex Partnership -Street Waiting, Loading and Parking Plans

Produced from Ordnance Survey 1:1250 mapping with permission of the Controller of Her Majesty's Stationary Office (c) Crown Copyright Licence No. 100019602
Unauthorised reproduction infringes Crown Copyright and may lead to prosecution or Civil Proceedings

TQ730 890



The South Essex Parking Partnership Civic Centre Duke Street Chelmsford CM1 1JE



Essex County Council County Hall Chelmsford Essex

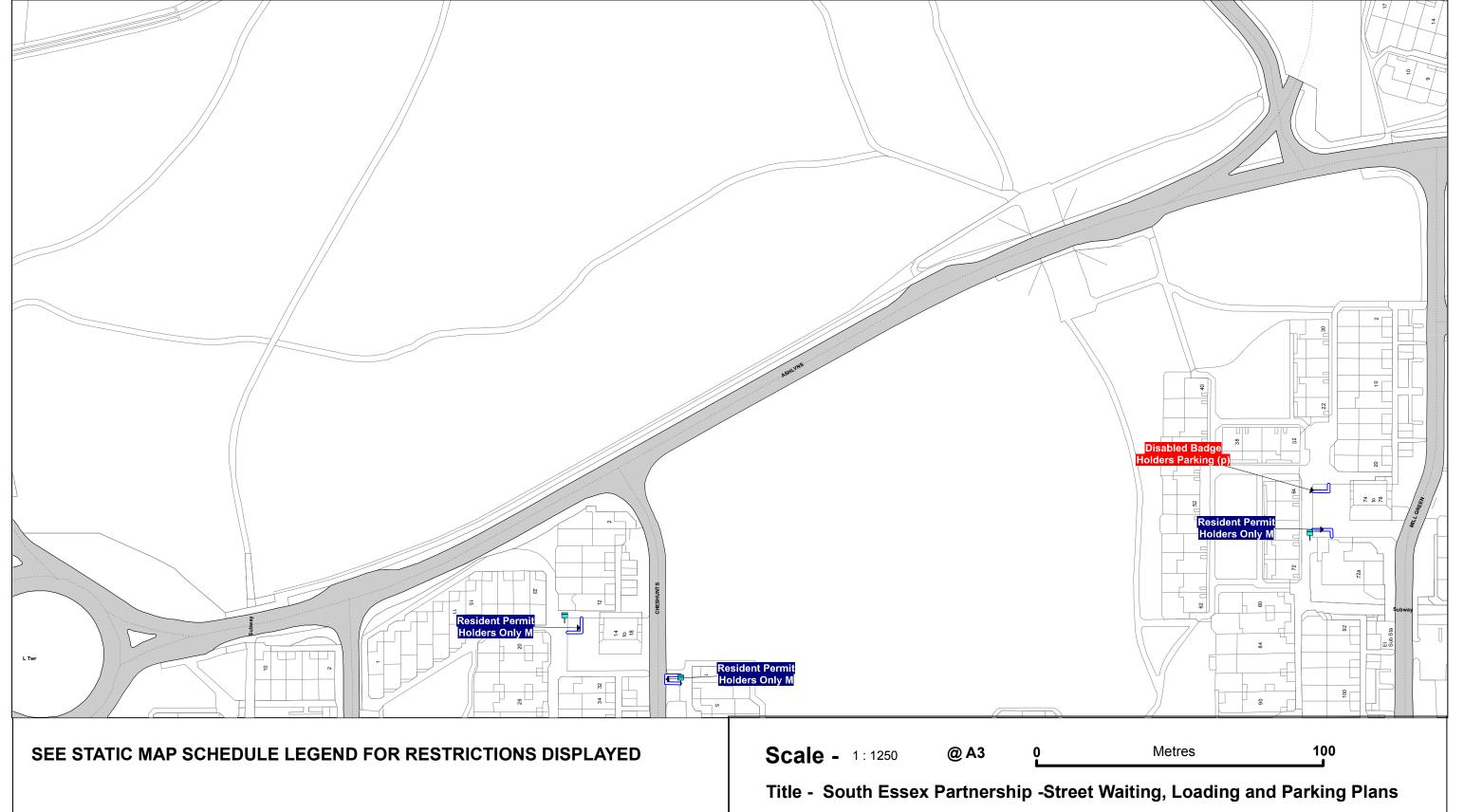
Sheet Revision Number:

Rev 1

Sheet Active From: TBC

Produced from Ordnance Survey 1:1250 mapping with permission of the Controller of

Her Majesty's Stationary Office (c) Crown Copyright Licence No. 100019602
Unauthorised reproduction infringes Crown Copyright and may lead to prosecution or Civil Proceedings



TQ745 937



The South Essex Parking Partnership **Civic Centre Duke Street** Chelmsford CM1 1JE



**Essex County Council County Hall** Chelmsford **Essex** 

**Sheet Revision Number:** 

Sheet Active From: 18/03/2021



### SEE STATIC MAP SCHEDULE LEGEND FOR RESTRICTIONS DISPLAYED

**Scale - 1:1250** Metres 100 @ A3

# Title - South Essex Partnership -Street Waiting, Loading and Parking Plans

Produced from Ordnance Survey 1:1250 mapping with permission of the Controller of Her Majesty's Stationary Office (c) Crown Copyright Licence No. 100019602 Unauthorised reproduction infringes Crown Copyright and may lead to prosecution or Civil Proceedings

TQ745 937



The South Essex Parking Partnership **Civic Centre Duke Street** Chelmsford CM1 1JE

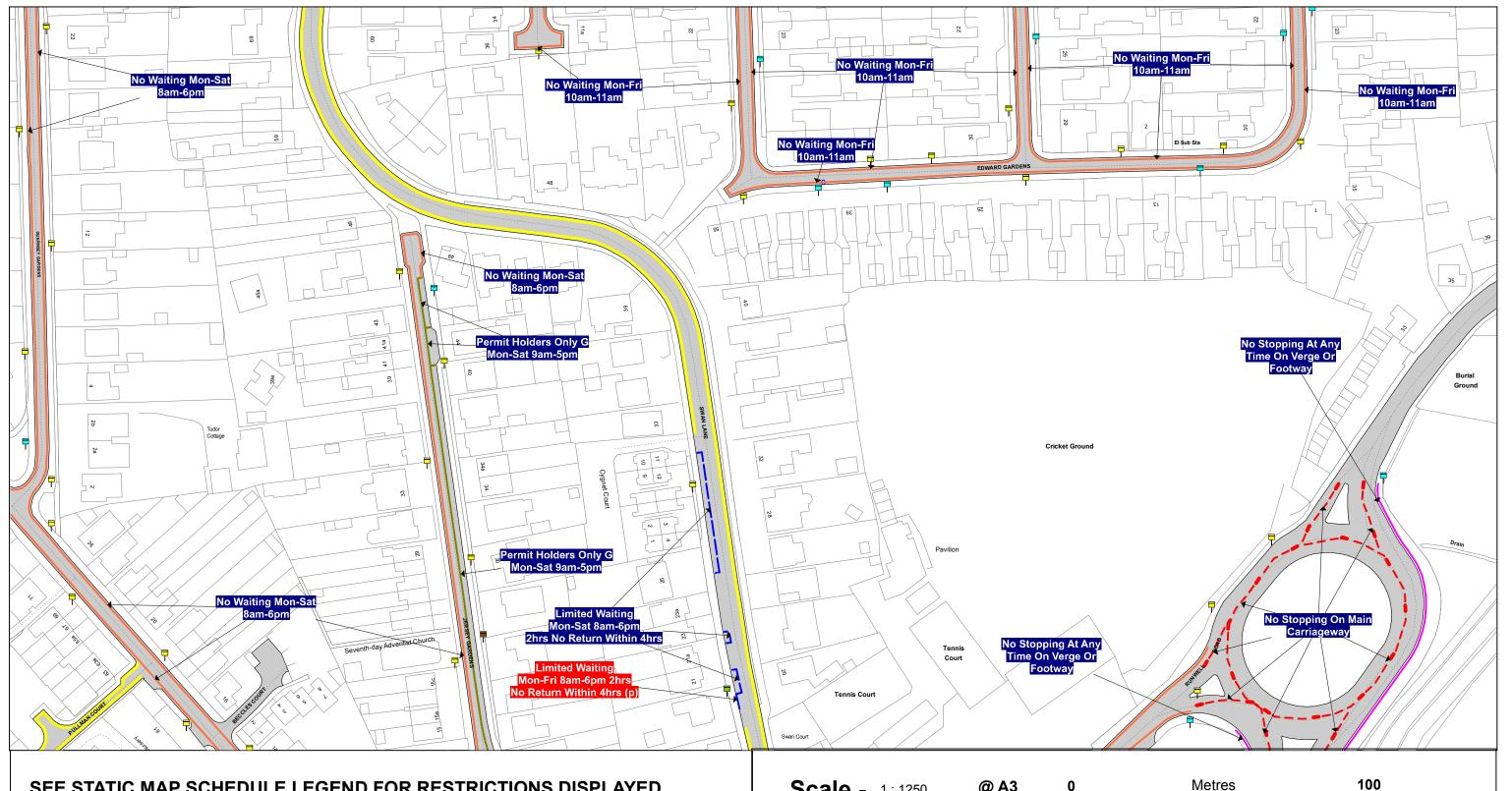


**Essex County Council County Hall** Chelmsford **Essex** 

**Sheet Revision Number:** 

Rev 2

Sheet Active From: TBC



### SEE STATIC MAP SCHEDULE LEGEND FOR RESTRICTIONS DISPLAYED



**Scale -** 1:1250

@ A3

Metres

# Title - South Essex Partnership -Street Waiting, Loading and Parking Plans

Produced from Ordnance Survey 1:1250 mapping with permission of the Controller of Her Majesty's Stationary Office (c) Crown Copyright Licence No. 100019602 Unauthorised reproduction infringes Crown Copyright and may lead to prosecution or Civil Proceedings

TQ755 937



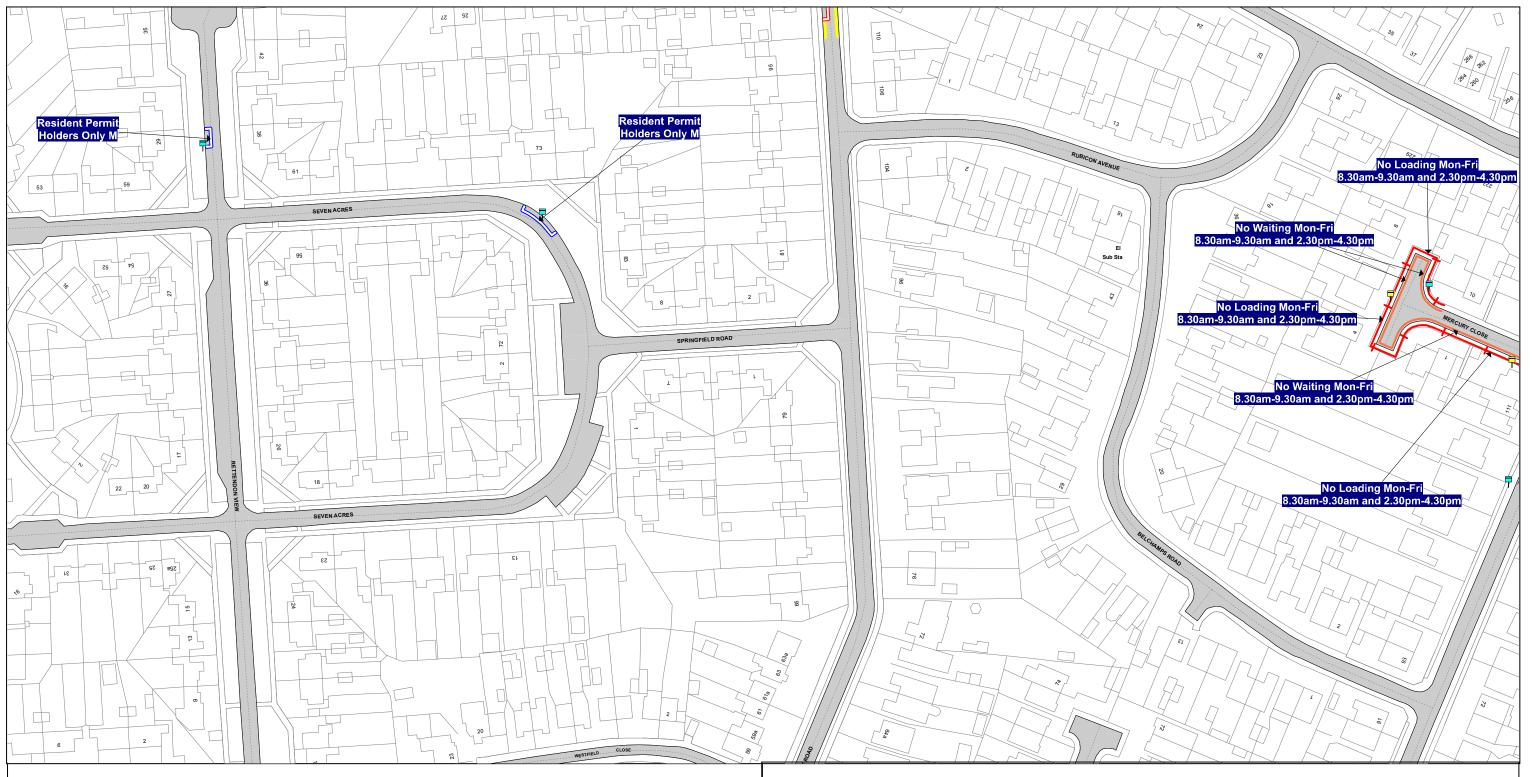
The South Essex Parking Partnership Civic Centre Duke Street Chelmsford CM1 1JE



Essex County Council County Hall Chelmsford Essex

Sheet Revision Number: Re

Sheet Active From: 12/11/2019



SEE STATIC MAP SCHEDULE LEGEND FOR RESTRICTIONS DISPLAYED

Scale - 1:1250 @ A3 0 Metres

#### Title - South Essex Partnership -Street Waiting, Loading and Parking Plans

100

Produced from Ordnance Survey 1:1250 mapping with permission of the Controller of Her Majesty's Stationary Office (c) Crown Copyright Licence No. 100019602 Unauthorised reproduction infringes Crown Copyright and may lead to prosecution or Civil Proceedings

TQ755 937



The South Essex Parking Partnership Civic Centre Duke Street Chelmsford CM1 1JE



Essex County Council County Hall Chelmsford Essex

Sheet Revision Number: Re

Sheet Active From: TBC



SEE STATIC MAP SCHEDULE LEGEND FOR RESTRICTIONS DISPLAYED

**Scale -** 1:1250

@ A3

Metres

100

### Title - South Essex Partnership -Street Waiting, Loading and Parking Plans

Produced from Ordnance Survey 1:1250 mapping with permission of the Controller of Her Majesty's Stationary Office (c) Crown Copyright Licence No. 100019602 Unauthorised reproduction infringes Crown Copyright and may lead to prosecution or Civil Proceedings