AXIA 3









Engineered for performance, designed for the customer experience

With customer feedback playing a critical part in our innovative design process, we developed AXIA 3. More than a luminaire, it is a platform delivering sustainability, costeffectiveness and customer experience all while supporting smart city frameworks. Based on experience from the hundreds of thousands AXIA luminaires installed worldwide, this third generation luminaire pushes the boundaries with photometric innovation, ease and speed of installation and FutureProof connectivity.

Available in three sizes, AXIA 3 enables towns and cities to maximise efficiency when lighting numerous environments, from bike paths, squares and car parks to residential streets, carriageways, urban roads and large boulevards. This lightweight and compact luminaire combines quality of light with a minimal carbon footprint. It excels in easy installation and carefree maintenance, reducing operating costs.







STREETS













AREAS



ROADS & MOTORWAYS

Concept

AXIA 3 is a robust yet compact luminaire, designed with a focus on miniaturisation and superior efficiency. Composed of high-pressure die-cast aluminium, as well as composite materials, AXIA 3 is available in three sizes. Thanks to its reduced weight, this road luminaire is easy to handle during installation. The AXIA 3.1, which can be fitted with up to 16 LEDs, is perfectly suited to low-height applications, whereas AXIA 3.2 and 3.3, with up to 32 or 64 LEDs, are ideal for lighting urban and large roads, carriageways and avenues. The AXIA 3 range is equipped with ProFlex[™] photometric engines, providing the highest efficiency thanks to their ability to maximise the lumen output and to provide very extensive light distributions.

AXIA 3 comes pre-cabled, hence there is no need to open the luminaire. The complete range is available with an integrated universal fixation part adapted for post-top and side-entry mounting on various spigots (Ø32mm with adapter, Ø42-48mm, Ø60mm and Ø76mm). The inclination angle can be adjusted on-site for both post-top (-5°/+15°) and side-entry (-10°/+10°) configurations to optimise lighting, reduce power consumption and control light pollution.

This highly efficient, cost-effective and connected-ready luminaire, offers towns and cities the ideal solution to improve lighting levels, increase safety, generate energy savings and reduce their ecological footprint. AXIA 3 is the ideal tool to provide another 25 years of efficiency, sustainability and safety.



The ProFlex™ photometric engine provides the highest efficiency.



The AXIA 3 range has a universal fixation part for spigots ranging from Ø32 to Ø76mm.

TYPES OF APPLICATION

- URBAN & RESIDENTIAL STREETS
- BIKE & PEDESTRIAN PATHS
- RAILWAY STATIONS & METROS
- CAR PARKS
- LARGE AREAS
- SQUARES & PEDESTRIAN AREAS
- ROADS & MOTORWAYS

KEY ADVANTAGES

- Maximised savings in energy and maintenance costs
- ProFlex™ photometric engines offering high efficiency lighting, comfort and safety
- 5 sizes to provide the most accurate solutions for numerous road and urban applications
- Easy installation: pre-cabled and equipped with universal fixation adapted for side-entry and post-top mounting
- Adjustable inclination for optimised photometry and uniformity
- Connected-ready



The inclination is adjustable on-site for optimised photometry and further energy savings.



AXIA 3 is connected-ready and can operate with various sensors and control systems.

AXIA 3 | PHOTOMETRY

Schréder



The ProFlex[™] photometric engine integrates the lenses into a polycarbonate protector. This integration increases the output and reduces the reflection inside the optical unit. The polycarbonate used for the ProFlex[™] photometric engine offers essential characteristics such as high optical clarity for a superior light transmission, better impact resistance compared to glass and a long life span with UV-stabilisation treatment. The ProFlex[™] concept enables a compact design with a thin optical compartment. It provides extensive light distributions so that the spacing between the luminaires can be increased.



AXIA 3 | CONTROL SYSTEMS

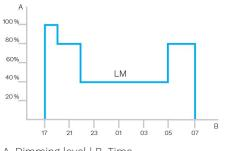
Schréder



Custom dimming profile

Intelligent luminaire drivers can be programmed with complex dimming profiles. Up to five combinations of time intervals and light levels are possible. This feature does not require any extra wiring.

The period between switching on and switching off is used to activate the preset dimming profile. The customised dimming system generates maximum energy savings while respecting the required lighting levels and uniformity throughout the night.



A. Dimming level | B. Time



Daylight sensor / photocell

Photocell or daylight sensors switch the luminaire on as soon natural light falls to a certain level. It can be programmed to switch on during a storm, on a cloudy day (in critical areas) or only at nightfall so as to provide safety and comfort in public spaces.





PIR sensor: motion detection

In places with little nocturnal activity, lighting can be dimmed to a minimum most of the time. By using passive infrared (PIR) sensors, the level of light can be raised as soon as a pedestrian or a slow vehicle is detected in the area.

Each luminaire level can be configured individually with several parametres such as minimum and maximum light output, delay period and ON/OFF duration time. PIR sensors can be used in an autonomous or interoperable network.



The Schréder Bluetooth solution consists of 3 main components:

• A Bluetooth dongle plugged into the modular driver of the luminaire (BLE transceiver)

- A Bluetooth antenna fitted on the luminaire
- A smartphone application called Sirius BLE



Easy to use

The Schréder Bluetooth solution is ideal for the on-site configuration of individual outdoor luminaires using Bluetooth. From the ground, the user is able to switch the luminaire on or off, adapt the dimming curve, read diagnostic data and much more. A userfriendly application called Sirius BLE provides an easy and secure access to the control and configuration functions.

Whether you are managing a lighting network in an urban or a residential area, this solution will make it easy to control your outdoor luminaires while simply standing by the pole.

Quick and easy pairing

Get the Sirius App from Schréder. Go to the menu. Press the "SCAN DEVICE (START)" button, to search for the surrounding BLE modules. They will be displayed with a bar graphic (signal intensity) to indicate the closest and the most distant one you can reach. Click on the device you want to connect to and enter your personal access key to control the luminaire.





Defining the settings

Once you are connected to a luminaire, you can set various parameters such as the maximum output current, minimum dimming level and custom dimming profile.



Manual dimming control

The App enables you to do a manual override to adapt the dimming levels instantly. Simply tap on the "Dimming" button in the main menu and adjust the dimming using the wheel and button. Predefined dimming levels can be applied immediately. The corresponding value is displayed on the wheel. This enables you to test the ON / OFF and dimming features of the luminaire paired to the smartphone.



On-site diagnostic

When a luminaire is paired, you can access various diagnostic information: total number of power up events, operation time of LED module and driver, total energy consumption of LED driver... etc. You can also track operating events (short circuits, thermal shutdowns...). The diagnostic values may be the current state or values accumulated to date.







The Zhaga consortium joined forces with the DiiA and produced a single Zhaga-D4i certification that combines the Zhaga Book 18 version 2 outdoor connectivity specifications with the DiiA's D4i specifications for intra-luminaire DALI.

Standardisation for interoperable ecosystems

As a founding member of the Zhaga consortium, Schréder has participated in the creation of, and therefore supports, the Zhaga-D4i certification program and the initiative of this group to standardise an interoperable ecosystem. The D4i specifications take the best of the standard DALI2 protocol and adapt it to an intraluminaire environment but it has certain limitations. Only luminaire mounted control devices can be combined with a Zhaga-D4i luminaire. According to the specification, control devices are limited respectively to 2W and 1W average power consumption.

Certification program

The Zhaga-D4i certification covers all the critical features including mechanical fit, digital communication, data reporting and power requirements within a single luminaire, ensuring plug-and-play interoperability of luminaires (drivers) and peripherals such as connectivity nodes.



Cost-effective solution

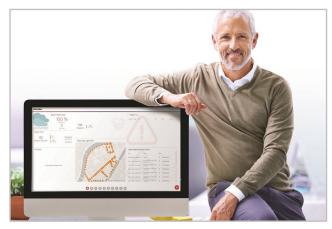
A Zhaga-D4i certified luminaire includes drivers offering features that had previously been in the control node, like energy metering, which has in turn simplified the control device therefore reducing the price of the control system.

2 sockets: top and bottom

The Zhaga socket is small and suited to applications where aesthetics is essential. The architecture of Zhaga-D4i also foresees the possibility of putting two sockets on one luminaire, allowing for instance, the combination of a detection sensor and a control node. This also has the added value of standardising certain detection sensor communications with the D4i protocol.



Schréder EXEDRA is the most advanced lighting management system on the market for controlling, monitoring and analysing streetlights in a user-friendly way.



Standardisation for interoperable ecosystems

Schréder plays a key role in driving standardisation with alliances and partners such as uCIFI, TALQ or Zhaga. Our joint commitment is to provide solutions designed for vertical and horizontal IoT integration. From the body (hardware) to the language (data model) and the intelligence (algorithms), the complete Schréder EXEDRA system relies on shared and open technologies.

Schréder EXEDRA also relies on Microsoft™ Azure for cloud services, provided with the highest levels of trust, transparency, standards conformance and regulatory compliance.

Breaking the silos

With EXEDRA, Schréder has taken a technology-agnostic approach: we rely on open standards and protocols to design an architecture able to interact seamlessly with third-party software and hardware solutions. Schréder EXEDRA is designed to unlock complete interoperability, as it offers the ability to:

- control devices (luminaires) from other brands
- manage controllers and to integrate sensors from other brands
- · connect with third-party devices and platforms

A plug-and-play solution

As a gateway-less system using the cellular network, an intelligent automated commissioning process recognises, verifies and retrieves luminaire data into the user interface. The self-healing mesh between luminaire controllers enables real-time adaptive lighting to be configured directly via the user interface.

Tailored experience

Schréder EXEDRA includes all advanced features needed for smart device management, real-time and scheduled control, dynamic and automated lighting scenarios, maintenance and field operation planning, energy consumption management and third-party connected hardware integration. It is fully configurable and includes tools for user management and multi-tenant policy that enables contractors, utilities or big cities to segregate projects.

A powerful tool for efficiency, rationalisation and decision making

Data is gold. Schréder EXEDRA brings it with all the clarity managers need to drive decisions. The platform collects massive amounts of data from end devices and, aggregates, analyses and intuitively displays them to help end-users take the right actions.

Protected on every side

Schréder EXEDRA provides state-of-the-art data security with encryption, hashing, tokenisation, and key management practices that protect data across the whole system and its associated services.

AXIA 3 | CHARACTERISTICS

Schréder

GENERAL INFORMATION

Recommended installation height	4m to 12m 13' to 39'
Driver included	Yes
CE mark	Yes
ENEC certified	Yes
ENEC+ certified	Yes
ROHS compliant	Yes
Zhaga-D4i certified	Yes
Testing standard	LM 79-08 (all measurements in ISO17025 accredited laboratory)

HOUSING AND FINISH

Aluminium Composite materials
Polycarbonate
Polycarbonate (with integrated lenses)
Polyester powder coating
RAL 7040 window grey RAL 9005 Jet black
IP 66
IK 10
Compliant with modified IEC 68-2-6 (0.5G)

OPERATING CONDITIONS

Operating -30°C up to +45°C / -22°F up to 113°F temperature range (Ta)

 \cdot Depending on the luminaire configuration. For more details, please contact us.

ELECTRICAL INFORMATION

LEECTRICAL INFORMATI	
Electrical class	Class I EU, Class II EU
Nominal voltage	220-240V – 50-60Hz
Power factor (at full load)	0.9
Surge protection options (kV)	10
Electromagnetic compatibility (EMC)	EN 55015 / EN 61000-3-2 / EN 61000-4-5 / EN 61547
Control protocol(s)	Bluetooth, DALI
Control options	Bi-power, Custom dimming profile, Photocell, Remote management
Socket	Zhaga (optional) NEMA 3-pin (optional) NEMA 6-pin (optional) NEMA 7-pin (optional) Low voltage socket (optional)
Associated control system(s)	Sirius BLE Owlet IoT Schréder EXEDRA
Sensor	PIR (optional)
OPTICAL INFORMATION	
LED colour temperature	3000K (Warm White 730) 4000K (Neutral White 740)
Colour rendering index (CRI)	>70 (Warm White 730) >70 (Neutral White 740)
Upward Light Output Ratio (ULOR)	0%

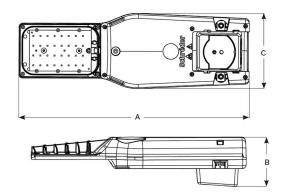
LIFETIME OF THE LEDS @ TQ 25°C

All configurations

100,000h - L90

DIMENSIONS AND MOUNTING

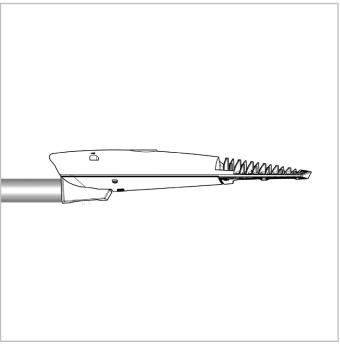
AxBxC (mm inch)	AXIA 3.1 - 513x130x191 20.2x5.1x7.5
	AXIA 3.2 - 585x130x191 23.0x5.1x7.5
	AXIA 3.3 - 550x130x277 21.7x5.1x10.9
Weight (kg lbs)	AXIA 3.1 - 3.6 7.9
	AXIA 3.2 - 4.8 10.6
	AXIA 3.3 - 6 13.2
Aerodynamic resistance (CxS)	AXIA 3.1 - 0.03
	AXIA 3.2 - 0.03
	AXIA 3.3 - 0.04
Mounting possibilities	Side-entry slip-over – Ø32mm
	Side-entry slip-over – Ø42mm
	Side-entry slip-over – Ø48mm
	Side-entry slip-over – Ø60mm
	Post-top slip-over – Ø60mm
	Post-top slip-over – Ø76mm



AXIA 3 | Post-top - Slip-over mounting for Ø60 or Ø76mm spigot - 2xM10 screws



AXIA 3 | Side-entry - Slip-over mounting for Ø32 (with accessory) or Ø42-60mm spigot - 2xM10 screws



AXIA 3 | PERFORMANCE

	- Contraction									
		Luminaire output flux (lm) Warm White 730		Luminaire output flux (lm) Neutral White 740		Power consumption (W)		Luminaire efficacy (lm/W)		
Luminaire	Number of LEDs	Current (mA)	Min	Max	Min	Max	Min	Max	Up to	Photometry
	8	300	700	1000	700	1100	8.4	8.4	131	PRO FLEX"
	8	400	900	1300	900	1400	11	11	127	PRO FLEX"
	8	600	1300	1900	1300	2100	16.6	16.6	127	PRO FLEX"
	8	700	1400	2200	1500	2400	19.4	19.4	124	PRO FLEX"
AXIA 3.1	8	850	1700	2600	1800	2800	22.8	22.8	123	PRO FLEX"
	16	200	900	1400	1000	1500	11.2	11.2	134	PRO FLEX"
	16	300	1400	2100	1500	2300	16.1	16.1	143	PRO FLEX"
	16	480	2100	3200	2300	3500	25.5	25.5	137	PRO FLEX"
	16	500	2200	3300	2300	3600	25.5	25.5	141	PRO FLEX"
	16	600	2600	3900	2700	4200	30.8	30.8	136	PRO FLEX"
	16	700	2900	4500	3100	4800	35.6	35.6	135	PRO FLEX"
	16	870	3500	5300	3700	5700	44	44	130	PRO FLEX"

Tolerance on LED flux is \pm 7% and on total luminaire power \pm 5 %

AXIA 3 | PERFORMANCE

	T	-		itput flux (lm) /hite 730	Luminaire ou Neutral V	utput flux (lm) White 740	Power cons	umption (W)	Luminaire efficacy (lm/W)	
Luminaire	Number of LEDs	Current (mA)	Min	Max	Min	Max	Min	Max	Up to	Photometry
	24	200	2100	2200	2200	2300	15.3	15.3	150	PRO FLEX"
	24	300	3100	3200	3300	3400	22.4	22.4	152	PRO FLEX."
	24	400	4000	4100	4300	4400	29.7	29.7	148	PRO FLEX"
	24	500	4800	5000	5200	5400	37.2	37.2	145	PRO FLEX"
	24	590	5600	5800	6000	6200	44	44	141	PRO FLEX."
	24	700	6400	6700	6900	7100	52.5	52.5	135	PRO FLEX."
	24	800	7100	7400	7600	7900	60.5	60.5	131	PRO FLEX"
3.2	24	900	7800	8100	8400	8700	68.5	68.5	127	PRO FLEX"
AXIA 3.2	24	1000	8400	8700	9000	9300	76	76	122	PRO FLEX"
	32	200	2800	2900	3000	3100	19.8	19.8	157	PRO FLEX"
	32	300	4100	4200	4400	4500	29.5	29.5	153	PRO FLEX"
	32	450	5900	6100	6300	6600	44.5	44.5	148	PRO FLEX"
	32	500	6500	6700	6900	7200	48.5	48.5	148	PRO FLEX."
	32	600	7600	7800	8100	8400	59	59	142	PRO FLEX"
	32	700	8600	8900	9200	9500	69	69	138	PRO FLEX"
	32	800	9500	9900	10200	10600	78	78	136	PRO FLEX"

Tolerance on LED flux is ± 7% and on total luminaire power ± 5 %

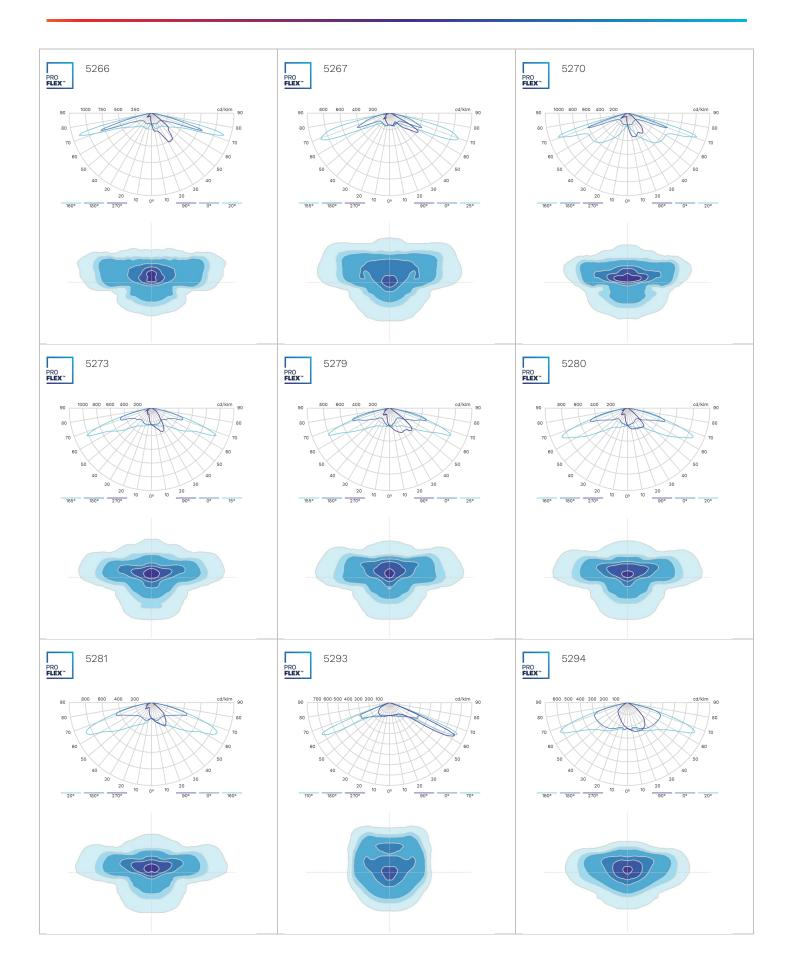
AXIA 3 | PERFORMANCE

	and the second s									
- 11	T	2	Luminaire ou Warm V	Itput flux (lm) /hite 730		itput flux (lm) Nhite 740	Power cons	umption (W)	Luminaire efficacy (lm/W)	
Luminaire	Number of LEDs	Current (mA)	Min	Max	Min	Max	Min	Мах	Up to	Photometry
	48	200	4200	4300	4500	4600	28.6	28.6	161	PRO FLEX."
	48	300	6100	6400	6600	6800	42.5	42.5	160	PRO FLEX."
	48	400	8000	8300	8500	8900	57	57	156	PRO FLEX"
	48	550	10400	10900	11200	11600	79	79	147	PRO FLEX"
	48	600	11200	11700	12000	12500	86	86	145	PRO FLEX"
	48	700	12600	13200	13500	14100	100	100	141	PRO FLEX."
	48	800	13900	14500	14900	15500	115	115	135	PRO FLEX."
AXIA 3.3	48	880	14900	15500	15900	16600	129	129	129	PRO FLEX"
	64	200	5600	5800	6000	6200	37.7	37.7	164	PRO FLEX"
	64	300	8200	8500	8800	9100	56.5	56.5	161	PRO FLEX."
	64	420	11100	11500	11900	12400	79	79	157	PRO FLEX"
	64	500	12900	13400	13800	14400	94	94	153	PRO FLEX"
	64	600	15000	15600	16000	16700	113	113	148	PRO FLEX."
	64	700	16900	17600	18100	18800	137	137	137	PRO FLEX"
	64	880	19800	20600	21200	22100	172	172	128	PRO FLEX"

Tolerance on LED flux is ± 7% and on total luminaire power ± 5 %

AXIA 3 | LIGHT DISTRIBUTIONS

Schréder



AXIA 3 | LIGHT DISTRIBUTIONS

